

April 30, 2019

Practical Applications of "Measurement Systems Analysis" (MSA) for Semiconductor Process Control

Doug Sutherland, Ph.D. David W. Price, Ph.D. Jay Rathert Ian O'Leary

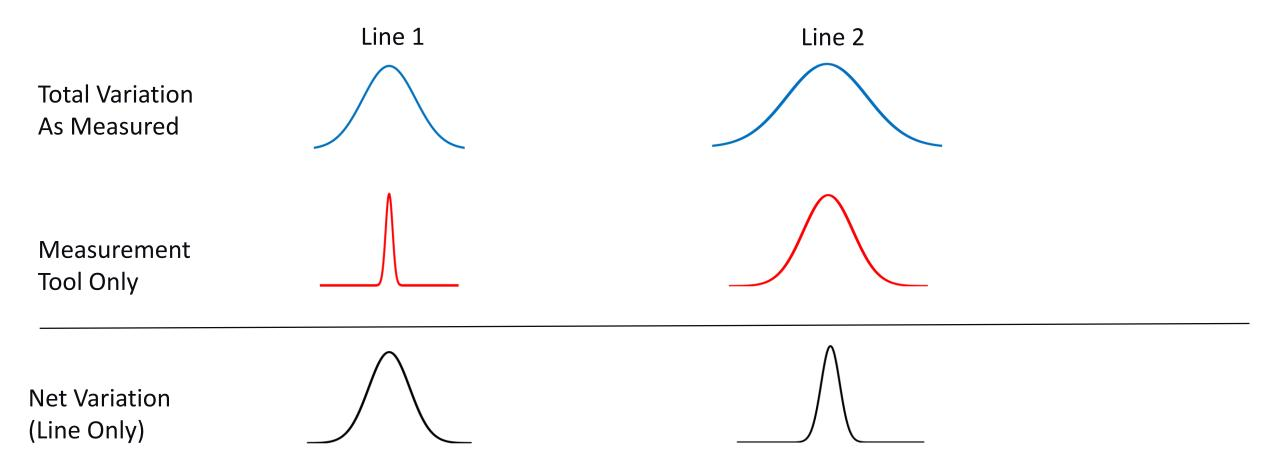
Agenda

1. Introduction

- 2. Metrology Measurement Systems
- 3. Defect Inspection Measurement Systems
- 4. Maintenance Considerations
- 5. Summary

Why We Care About Measurement Systems Analysis (MSA)

Which process has less variability?




Decisions are only as good as the measurements we use to make them

|X|

 \wedge

MSA and The Semiconductor Industry



- Ensures integrity
- 200+ Pages
- Thorough
- Comprehensive






- GR&R
- Linearity
- Matching
- Maintenance
- Traceability
- Etc.



Semiconductor Process Control

- For MSA adherence there must be:
 - Agreement
 - Capability
 - Compliance
- Some Semi practices aren't covered

Manufacturing Semiconductors



- 100 to 1000 process steps
- Billions of transistors
- Miles of wire
- Same size as a postage stamp

Near perfection required at every process step.




Semiconductor Process Control

Process control consists of two primary functions ...

And

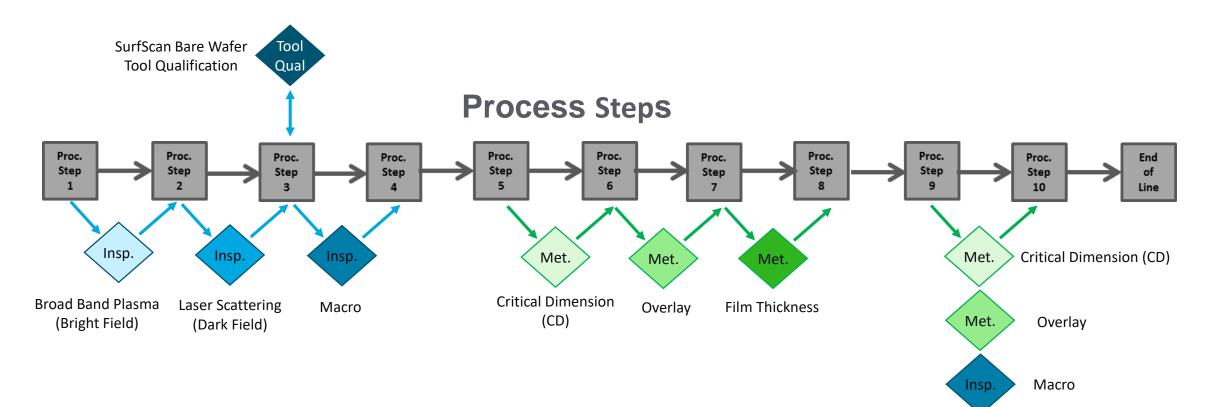


Find the stuff that's not supposed to be there



Measure the stuff that is!

Process Control Steps



Different Types of Defect Inspection

- Typically 10% to 33% of lots
- Typically 1-5 wafers per lot

Different Types of Metrology

Combinations

- Typically 100% of lots
- Typically 2-5 wafers per lot

Most process steps have some metrology and/or defect inspection

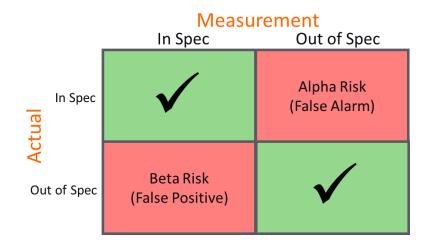
Process Control Decisions

Every process Control step creates two questions AND two types of risk:

- 1. What do I do with this lot?
 - a) Everything OK? Send it on
 - b) Questionable? Hold for disposition
 - c) Obviously wrong? Scrap

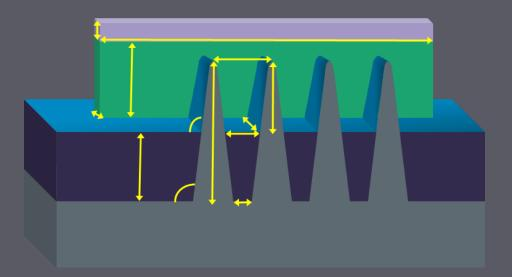
2. What do I do with this process?

- a) Continue?
 - If you get the measurement wrong this is VERY expensive (Beta risk – aka "Consumer Risk")
- b) Stop the line?
 - If you get the measurement wrong this is VERY annoying (Alpha risk aka "Producer Risk")



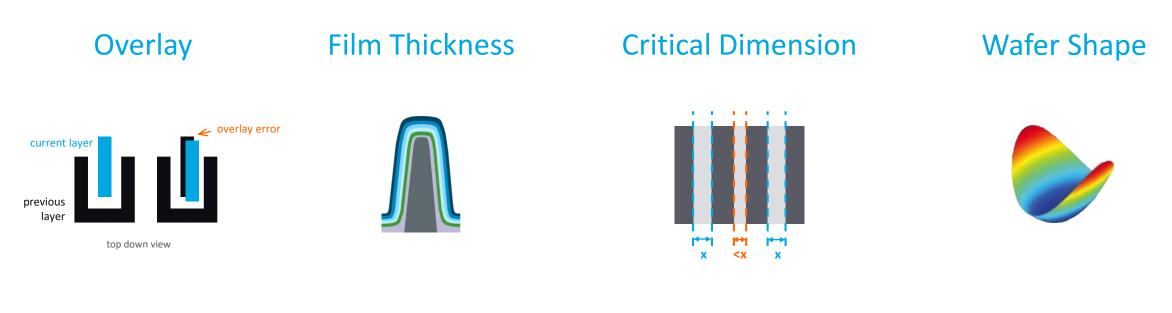


Metrology



Metrology Tools

Four main types of metrology systems



Tool Type	Function	Fab Area
Overlay	Measures alignment between successive layers	Litho
Film Thickness	Thickness in the vertical plane	Deposition and CMP
Critical Dimension	Lines, spaces, diameter in the horizontal plane	Litho and Etch
Wafer Shape	Warping, dishing bowing	Anneal and Litho

Twenty-First Annual Automotive Electronics Council Reliability Workshop, April 30 - May 2, 2019

MSA Requirements vs Semiconductor Requirements: GR&R vs Precision

MSA

GRR	Decision	Comments
Under 10 percent	Generally considered to be an acceptable measurement system.	Recommended, especially useful when trying to sort or classify parts or when tightened process control is required.
10 percent to 30 percent	May be acceptable for some applications	Decision should be based upon, for example, importance of application measurement, cost of measurement device, cost of rework or repair. Should be approved by the customer.
Over 30 percent	Considered to be unacceptable	Every effort should be made to improve the measurement system. This condition may be addressed by the use of an appropriate measurement strategy; for example, using the average result of several readings of the same part characteristic in order to reduce final measurement variation.


Semi Industry

Precision / Tolerance <10%

Pg 78, Measurement Systems Analysis, 4th Edition GRR = "Gauge Repeatability & Reproducibility"

Precision to Tolerance Ratio

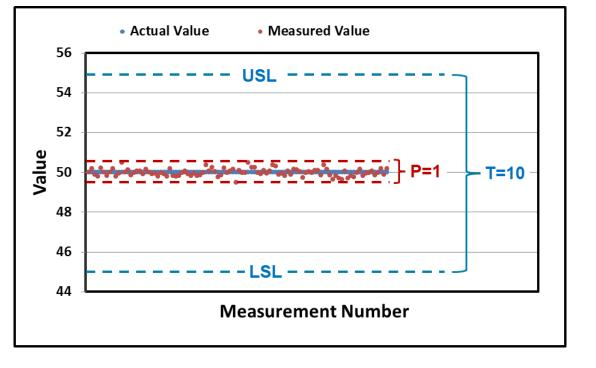
Imagine a process where every feature on the wafer has exactly the same value



Precision to Tolerance Ratio



The act of measuring always introduces "some amount" of error



Semi Industry Terminology P / T < 10%

T = USL – LSL and $P = 6\sigma_{Tool}$ MSA Terminology %GRR < 10%

%GRR = GRR / TV* TV = USL – LSL* GRR = 6 σ_{Tool}

*Pa 122 MSA 4th Fdition

Same method. Different terminology.

Instrument (Tool) Matching

MSA

Potential sources of reproducibility error include:

- *Between*-parts (samples): average difference when measuring types of parts A, B, C, etc, using the same instrument, operators, and method.
- *Between*-instruments: average difference using instruments A, B, C, etc., for the same parts, operators and environment. Note: in this study reproducibility error is often confounded with the method and/or operator.
- *Between*-standards: average influence of different setting standards in the measurement process.

Pg 56, Measurement Systems Analysis, 4th Edition

Tool matching included in precision measurement

Semi Industry

Same method. Different terminology.

Metrology Tool Matching

56 54 **Un-Matched Metrology Tools Un-Matched** 52 Value 20 - Fleet Precision 48 46 44 **Measurement Number** 56 54 Matched Metrology Tools 52 **Matched** Value Fleet Precision 50 48 46 44 **Measurement Number**

Metrology Tools







KLAH

Matching can be the biggest source of measurement variation

Twenty-First Annual Automotive Electronics Council Reliability Workshop, April 30 - May 2, 2019

Sampling

Measurement Systems Analysis, 4th Edition, Page 27:

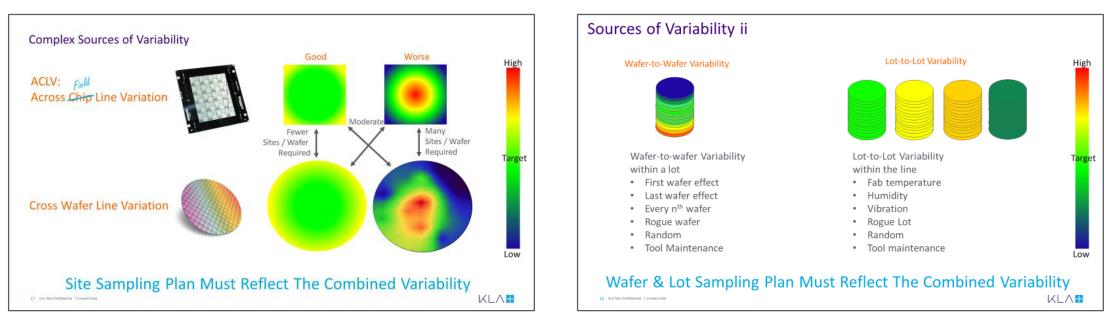
• How are measurements taken? Will it be done manually, on a moving conveyor, off-line, automatically, etc? Are the part location and fixturing possible sources of variation? Contact or non-contact?

Yes!

The sampling plan is as important as the measurement itself

Sources of Variability






Covered in previous presentation by John Robinson


Sampling plan must include all sources of variability

- This is well known but not always practiced
- There is no specification for this



Defect Inspection





Potential Reliability Failure

 +
 +
 +
 +
 +
 +
 +
 +
 +
 +
 +
 +
 +
 +
 +
 +
 +
 +
 +
 +
 +
 +
 +
 +
 +
 +
 +
 +
 +
 +
 +
 +
 +
 +
 +
 +
 +
 +
 +
 +
 +
 +
 +
 +
 +
 +
 +
 +
 +
 +
 +
 +
 +
 +
 +
 +
 +
 +
 +
 +
 +
 +
 +
 +
 +
 +
 +
 +
 +
 +
 +
 +
 +
 +
 +
 +
 +
 +
 +
 +
 +
 +
 +
 +
 +
 +
 +
 +
 +
 +
 +
 +
 +
 +
 +
 +
 +
 +
 +
 +
 +
 +
 +
 +
 +
 +
 +
 +
 +
 +
 +
 +
 +
 +
 +
 +
 +
 +
 +

Defect Inspection

Pg 4, Measurement Systems Analysis, 4th Edition

Purpose

The purpose of this document is to present guidelines for assessing the quality of a measurement system. Although the guidelines are general enough to be used for any measurement system, they are intended primarily for the measurement systems used in the industrial world. This document is not intended to be a compendium of analyses for all measurement systems. Its primary focus is measurement systems where the readings can be replicated on each part. Many of the analyses are useful with other types of measurement systems and the manual does contain references and suggestions. It is recommended that competent statistical resources be consulted for more <u>complex or unusual situations</u> not discussed here. Customer approval is required for measurement systems analysis methods not covered in this manual.

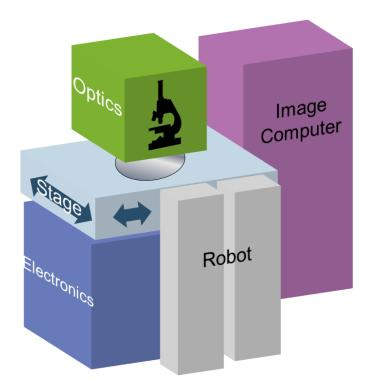
complex or unusual situations

Defect Inspection

- Not a parametric measurement
- No objective specifications
- No absolute standards
- No absolute correct answer
- Target is always Zero

Most aspects of defect inspection are not covered in the MSA

Defect Inspection



4 Main types of optical defect inspector

- Functional blocks are the same
- Underlying technology is different

Tool Name	AKA	Use Case	Sensitivity	Throughput
Broad Band Plasma	Brightfield	Defect Discovery; R&D Ramp; HVM	High	Low
Laser Scattering	Darkfield	Excursion Monitoring; Ramp; HVM	Medium	Medium
Macro		Litho excursions; I-PAT	Low	High
SurfScan	Bare Wafer	Process Tool Monitor	Medium	Medium

Capability

The tool must be capable for the job at hand

Defect Discovery (Tool: Broad Band Plasma)

- Find all relevant defect types in their relative abundances
- Sensitivity to find defects significantly smaller than the DR

Excursion Monitoring (Tool: Laser Scattering)

- Sufficient sensitivity to find all defects of interest (high signal)
- Sufficient filtering of non-relevant defects (low noise)

I-PAT (Tool: Macro)

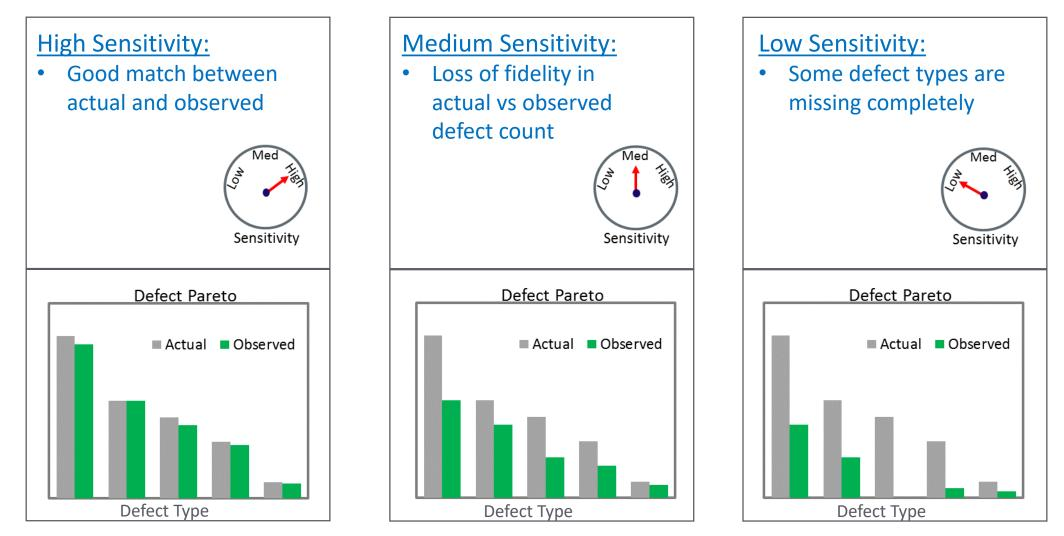
- Sensitivity is less important
- But must be able to identify outlier die (higher defectivity)

Process Tool Qualification (Tool: SurfScan / Bare Wafer)

- Sensitive to defects that impact reliability
- Usually a full design rule smaller than those that impact yield

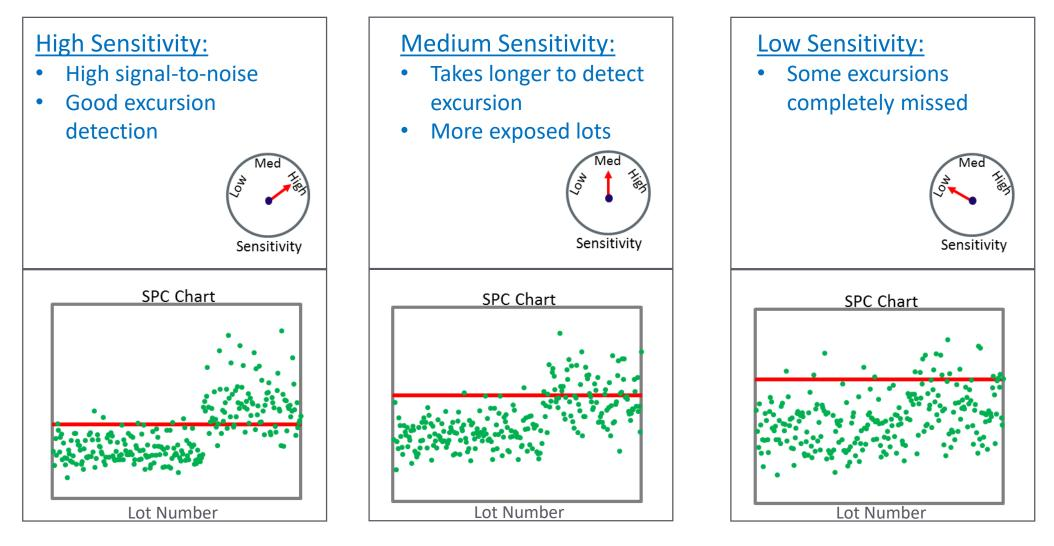
Capability and Sensitivity – Broad Band Plasma (Brightfield)

Tool: Broad Band Plasma, Use Case: Defect discovery



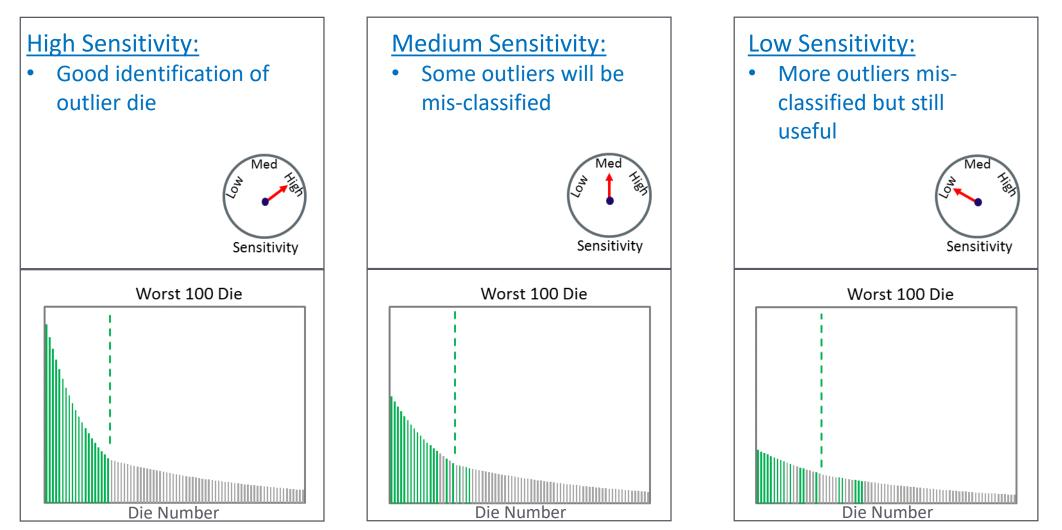
Capability and Sensitivity – Laser Scattering (Darkfield)

Tool: Laser Scattering, Use Case: Excursion Monitoring



Capability and Sensitivity - Macro

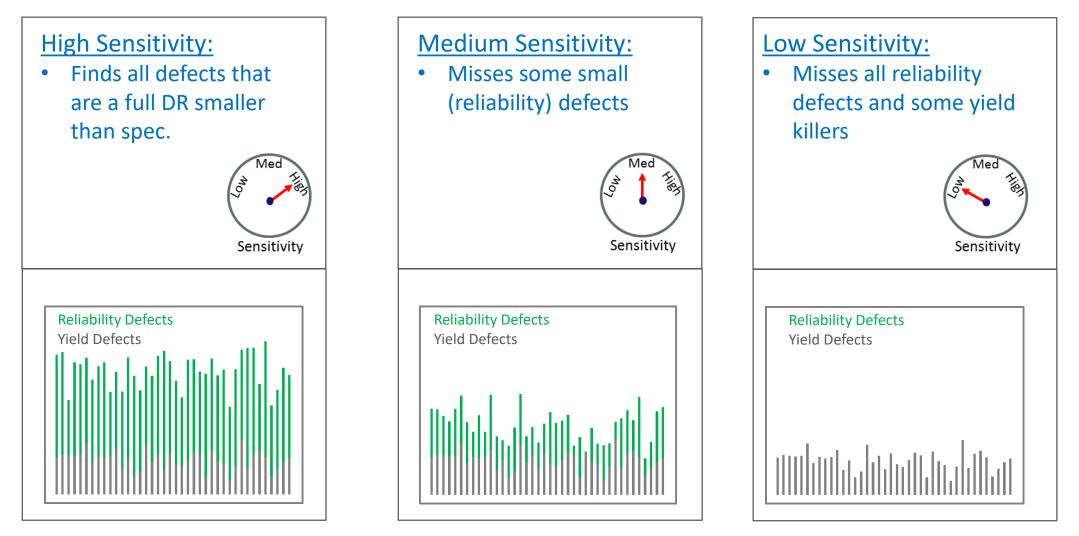
Tool: Macro, Use Case: I-PAT



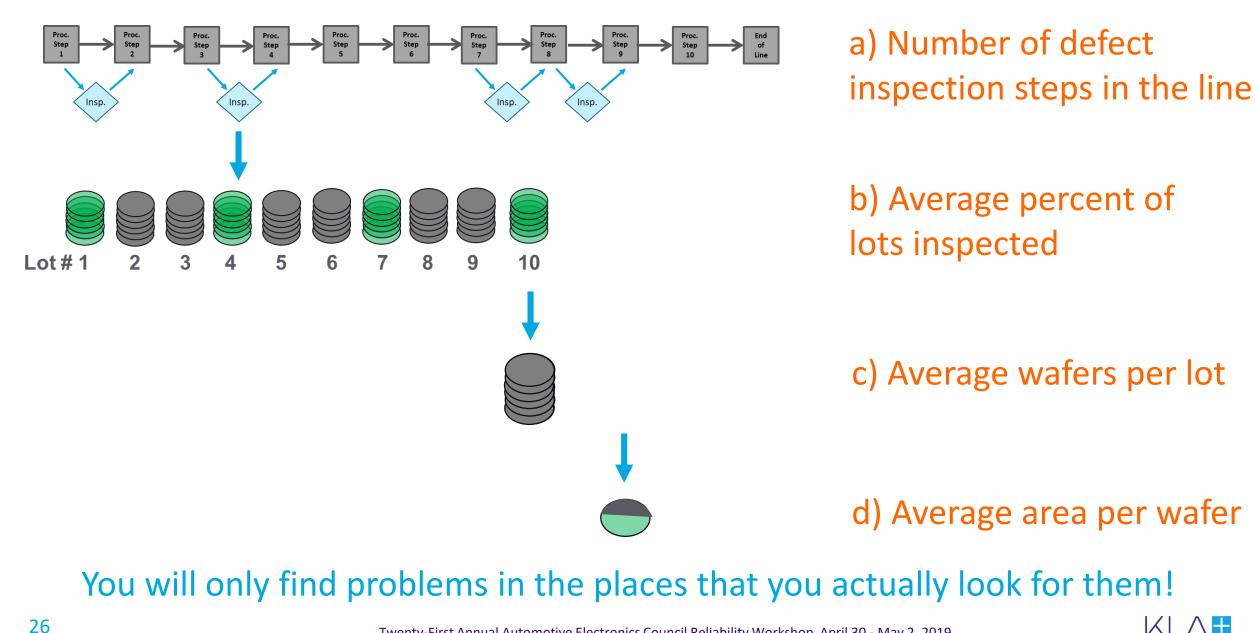


Capability and Sensitivity – SurfScan (Bare Wafer Inspection)

Tool: SurfScan, Use Case: Process Tool Qualification



Capability and Sampling





Maintenance Considerations

Preventative Maintenance

MSA

What activities should be scheduled for preventive maintenance (e.g., lubrication, vibration analysis, probe integrity, parts replacement, etc.)? Much of these activities will depend on the complexity of the measurement system, device or apparatus. Simpler gages may require only an inspection at regular intervals, whereas <u>more complex systems</u> may require ongoing detailed statistical analyses and a team of engineers to maintain in a predictive fashion.

Pg 32, Measurement Systems Analysis, 4th Edition

Unambiguous maintenance guidelines exist, but are not always followed in practice.

Semi Industry

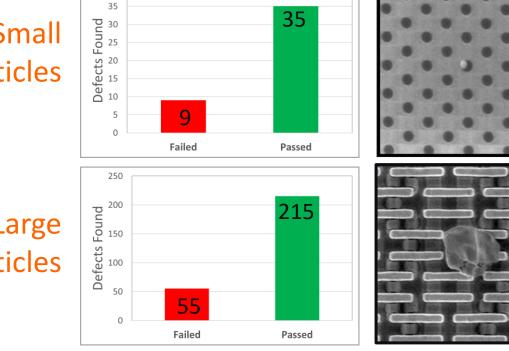
more complex systems



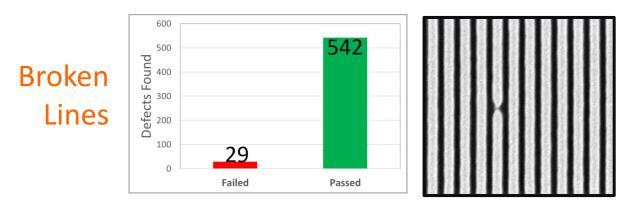
Maintenance Test: Conformance to OEM Specs



Small Particles 40




Large Particles



- Same wafers
- Same tool make & model
- Same tool recipe
- **Different tool maintenance**

Finding fewer defects is only better ... if you're finding all of them! (You can't fix what you can't find)

Fab Audits



Fab Audit Process

Service Conformance App

- Develop the industry BKM for demonstrating compliance to OEM specs
- Facilitate a frictionless transaction between Auditor & Fab

Twenty-First Annual Automotive Electronics Council Reliability Workshop, April 30 - May 2, 2019

Summary

- The Semi industry is in full compliance with many aspects of the MSA document.
- Some aspects of MSA fall into the "Knowing / Doing Gap"
 - Everyone knows what to do
 - Everyone knows how to do it
 - But, there is a lot of variability in the way (or if) it actually gets done.
- Defect Inspection is unique to the semiconductor industry
 - The MSA document is usually not directly applicable
 - Modifications and/or additions are probably required



Thank you!